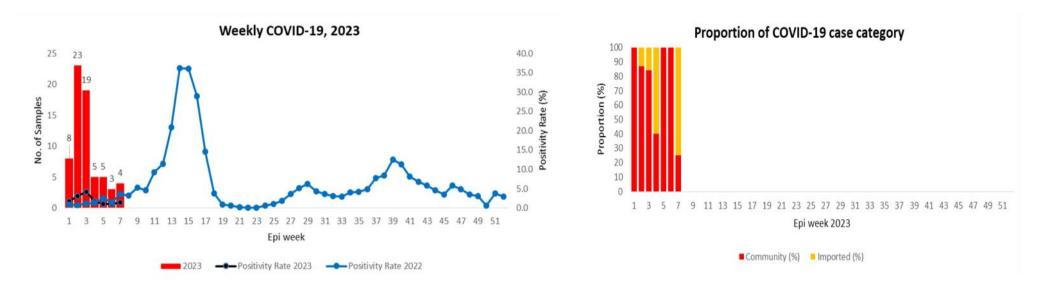
# COVID-19 INTEGRATED FLU SURVEILLANCE REPORT Royal Centre for Disease Control

DoPH, Ministry of Health

Wangchutaba, Serbithang, Thimphu, Bhutan. Post Box No. 667, Tele: +975-02-350577/78, Fax: +975-2-332464 web: http://www.rcdc.gov.bt, E Mail: rcdc.bhutan@gmail.com

## Weekly COVID-19 Integrated Flu Surveillance Report for week 7 (Feb 13 - 19, 2023)

- A total of 5 COVID-19 positives (1 from Flu samples) were detected across the country for the week. Chukha (3) reported the highest cases, followed by Dagana (1). The overall COVID-19 positivity rate was 1.4% during the week. The cases were both from imported (75%) and community (25%) (Figure 1 & 2).
- A total of 57 ILI and SARI specimens were tested and detected 16 Influenza positives and 1 SARS-CoV-2 positives (Figure 2, 3, 4 & Table 1).



#### Figure 1: Weekly COVID-19 detected from all across the country and its proportion rate (Source: HFS and RCDC)

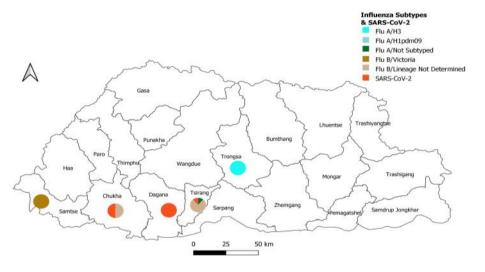


Figure 2: Percentage of SARS-CoV-2 and Influenza subtypes (Source HFS & RCDC)

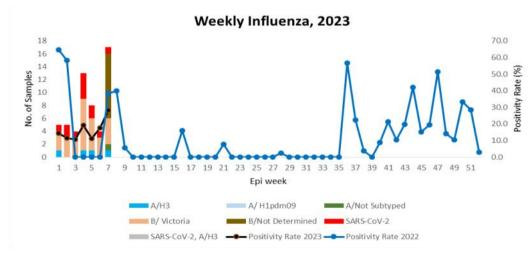


Fig 4: Weekly Influenza subtypes and SARS-CoV-2 t detected through Multiplex PCR

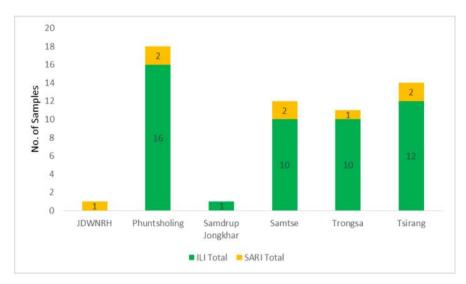


Figure 3: ILI and SARI Specimens status for Testing week 7, 2023

### Table 1: Influenza subtype and COVID-19 in Testing week 7, 2023

| Sentinel Hospitals/<br>Districts | IU          |                                 |   |                |    | SARI |                                 |               | COVID-19 |                |
|----------------------------------|-------------|---------------------------------|---|----------------|----|------|---------------------------------|---------------|----------|----------------|
|                                  | Flu<br>A/H3 | FLU B/Lineage<br>not determined |   | SARS-<br>CoV-2 |    |      | FLU B/Lineage<br>not determined | SARI<br>Total |          | Grand<br>Total |
| JDWNRH                           |             |                                 |   |                |    |      |                                 | 1             |          | 1              |
| Phuntsholing                     |             | 3                               |   |                | 16 |      |                                 | 2             |          | 18             |
| Samdrup Jongkhar                 |             |                                 |   |                | 1  |      |                                 |               |          | 1              |
| Samtse                           |             |                                 | 4 |                | 10 |      |                                 | 2             |          | 12             |
| Trongsa                          | 1           |                                 |   |                | 10 |      |                                 | 1             |          | 11             |
| Tsirang                          |             | 6                               |   | 1              | 12 | 1    | 1                               | 2             |          | 14             |
| Chukha                           |             |                                 |   |                |    |      |                                 |               | 3        | 3              |
| Dagana                           |             |                                 |   |                |    |      |                                 |               | 1        | 1              |
| Grand Total                      | 1           | 9                               | 4 | 1              | 49 | 1    | 1                               | 8             | 4        | 61             |

Weely ILI and SARI Cases Reported, 2023

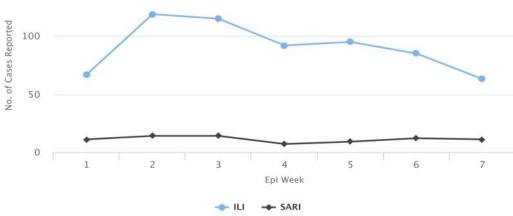


Figure 5: Weekly trend of ILI and SARI cases reported by Sentinel Hospitals

#### Table 2: ILI and SARI cases reporting status for week 7, 2023

| Year  | Week | Site                         | Department                | SARI         | IPD      |
|-------|------|------------------------------|---------------------------|--------------|----------|
| 2023  | 7    | Gelephu CRRH                 | Pediatric Ward            | Not Reporte  |          |
| 2023  | 7    | Gelephu CRRH                 | ICU                       | 0            | 2        |
| 2023  | 7    | Gelephu CRRH                 | Medical Ward              | 3            | 8        |
| 2023  | 7    | Gelephu CRRH                 | Pediatric ICU             | Not F        | Reported |
| 2023  | 7    | JDWNRH                       | Pediatric Ward            | Not F        | Reported |
| 2023  | 7    | JDWNRH                       | Medical<br>Extension Ward | Not Reported |          |
| 2023  | 7    | JDWNRH                       | Pediatric ICU             | Not F        | Reported |
| 2023  | 7    | JDWNRH                       | Cabin                     | Not F        | Reported |
| 2023  | 7    | JDWNRH                       | Medical Ward              | Not F        | Reported |
| 2023  | 7    | JDWNRH                       | ICU                       | 0            | 8        |
| 2023  | 7    | JDWNRH                       | Emergency                 | Not F        | Reported |
| 2023  | 7    | Monggar ERRH                 | ICU                       | 0            | 2        |
| 2023  | 7    | Monggar ERRH                 | Pediatric ICU             | 0            | 0        |
| 2023  | 7    | Monggar ERRH                 | Medical Ward              | 0            | 9        |
| 2023  | 7    | Monggar ERRH                 | Pediatric Ward            | 0            | 2        |
| 2023  | 7    | Paro Hospital                | General Ward              | 2            | 33       |
| 2023  | 7    | Phuentsholing<br>Hospital    | Medical Ward              | 2            | 28       |
| 2023  | 7    | Punakha Hospital             | General Ward              | 0            | 13       |
| 2023  | 7    | Samdrup Jongkhar<br>Hospital | General Ward              | 2            | 5        |
| 2023  | 7    | Samtse Hospital              | General Ward              | 0            | 21       |
| 2023  | 7    | Trashigang Hospital          | General Ward              | Not F        | Reported |
| 2023  | 7    | Trongsa Hospital             | General Ward              | 0            | 5        |
| 2023  | 7    | Tsirang Hospital             | General Ward              | 2            | 13       |
| Total |      |                              |                           |              | 149      |

| Year   | Week | Site                         | ILI  | OPD          |  |  |
|--------|------|------------------------------|------|--------------|--|--|
| 2023   | 7    | Paro Hospital                |      | Not Reported |  |  |
| 2023   | 7    | Punakha Hospital             |      | 927          |  |  |
| 2023 7 |      | Samdrup<br>Jongkhar Hospital |      | 597          |  |  |
| 2023   | 7    | Samtse Hospital              | No   | t Reported   |  |  |
| 2023   | 7    | Trashigang<br>Hospital       | 6    | 595          |  |  |
| 2023   | 7    | Trongsa Hospital             | 12   | 309          |  |  |
| 2023   | 7    | Tsirang Hospital             | 3    | 905          |  |  |
|        |      | 63                           | 3333 |              |  |  |