## Weekly Report of COVID-19 Integrated ILI and SARI Surveillance

## **Royal Centre for Disease Control**

Ministry of Health

Wangchutaba, Serbithang, Thimphu, Bhutan.
Post Box No. 667, Tele: +975-02-350577/78
Website: www.rcdc.gov.bt, Email: rcdc@health.gov.bt



## Weekly COVID-19 Integrated Flu Surveillance Report for week 15 (Apr 10 — 16, 2023)

A total of 4 COVID-19 positive was detected across the country for the week. All cases were reported from Zhemgang District. The overall COVID-19 positivity rate was 1.4% during the week (**Figure 1 & 4**). A total of 110 ILI and SARI specimens including Flu outbreak samples were tested by Multiplex PCR and detected 33.6% (37/110) Influenza positives. The most affected age group for Influenza was 10—14 years (35.3%) followed by 5—9 years (26.5%) (**Figure 2, 3, 4 & Table 1**).

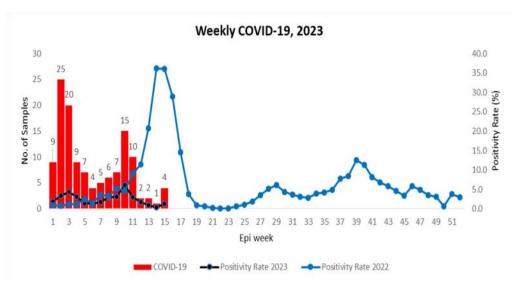


Fig 1: Weekly COVID-19 detected across the country through Active Surveillance

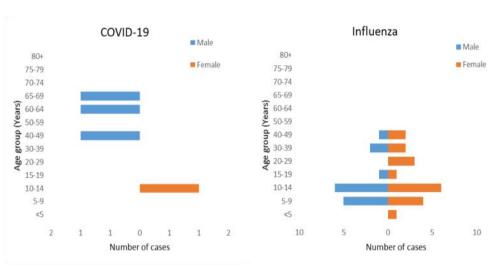


Figure 3: COVID-19 and Influenza by age group and gender

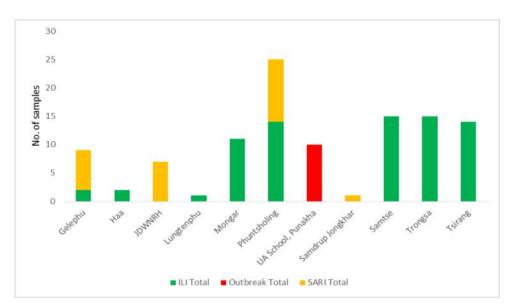


Figure 5: ILI and SARI Specimens status for Testing week 15, 2023

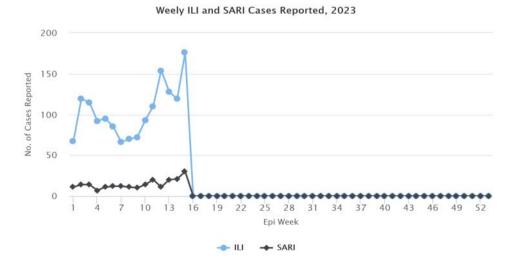


Figure 6: Weekly trend of ILI and SARI cases reported by Sentinel Hospitals

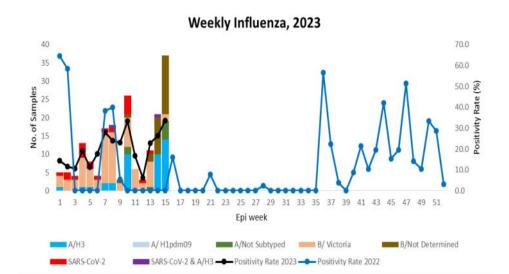


Fig 2: Weekly Influenza subtypes and SARS-CoV-2 through Sentinel Surveillance

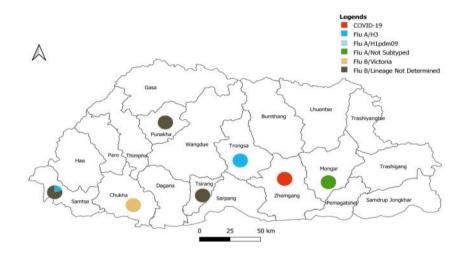


Figure 4: Percentage of SARS-CoV-2 and Influenza subtypes

Table 1: Influenza subtypes and COVID-19 in Testing week 15, 2023

	ILI					Outbreak		SARI		COVID-19	
Continul Unenitals	FLU	FLU A/Not	FLU B/	FLU B/	ILI	FLU B/	Outbreak		SARI		Grand
Sentinel Hospitals	A/H3	Suptyped	ND*	Vic	Total	ND*	Total	Neg	Total		Total
Gelephu					2			7	7		9
Наа					2						2
JDWNRH								7	7		7
Lungtenphu					1						1
Mongar		5			11						11
Phuntsholing				2	14			11	11		25
UA School, Punakha						3	10				10
Samdrup Jongkhar								1	1		1
Samtse	1		4		15						15
Trongsa	13				15						15
Tsirang			9		14						14
Zhemgang										4	4
<b>Grand Total</b>	14	5	13	2	74	3	10	26	26	4	114
*ND: FLU B/ Lineage not determined											

Table 2: ILI and SARI cases reporting status for week 15, 2023

rear (	Week	Site	Department	SARI	IPD	Year	Week	Site	ILI	OPD
2023	15	Gelephu CRRH	ICU	Not Reported		2023	15	Paro Hospital	7	3601
2023	15	Gelephu CRRH	Medical Ward	6	13	2023	15	Punakha Hospital	14	1398
2023	15	Gelephu CRRH	Pediatric Ward	3	4	2023	15	Samdrup Jongkhar Hospital	93	663
2023	15	JDWNRH	Pediatric Ward	Not Reported		2023	15	Samtse Hospital	14	1520
2023	15	JDWNRH	Medical Extension Ward	Not Reported		2023	15	Trashigang Hospital	14	704
2023	15	JDWNRH	Pediatric ICU	Not Reported		2023	15	Trongsa Hospital	21	521
2023	15	JDWNRH	Cabin	Not Reported		2023	15	Tsirang Hospital	13	1025
2023	15	JDWNRH	Medical Ward	Not Reported				Total	176	9432
2023	15	JDWNRH	ICU	0	10					
2023	15	JDWNRH	Emergency	Not Reported						
2023	15	Monggar ERRH	ICU	0	1					
2023	15	Monggar ERRH	Pediatric Ward	Not Reported						
2023	15	Monggar ERRH	Medical Ward	0	6					
2023	15	Monggar ERRH	Pediatric ICU	Not Reported						
2023	15	Paro Hospital	General Ward	3	37					
2023	15	Phuentsholing Hospital	Medical Ward	8	31					
2023	15	Punakha Hospital	General Ward	5	29					
2023	15	Samdrup Jongkhar Hospital	General Ward	Not Reported						
2023	15	Samtse Hospital	General Ward	0	18					
2023	15	Trashigang Hospital	General Ward	1	33					
2023	15	Trongsa Hospital	General Ward	2	6					
2023	15	Tsirang Hospital	General Ward	2	32					
			Total	30	220					