Weekly Report of COVID-19 Integrated ILI and SARI Surveillance

Royal Centre for Disease Control

Ministry of Health

Wangchutaba, Serbithang, Thimphu, Bhutan.
Post Box No. 667, Tele: +975-02-350577/78
Website: www.rcdc.gov.bt, Email: rcdc@health.gov.bt



Weekly COVID-19 Integrated Flu Surveillance Report for week 17 (Apr 24 — 30, 2023)

- A total of 4 COVID-19 positives (1 case from Flu Surveillance) was detected across the country for the week. Thimphu (3) reported the highest cases. The overall COVID-19 positivity rate was 2.5% during the week (Figure 1 & 4).
- A total of 86 ILI and SARI specimens were tested by Multiplex PCR and detected 14.0% (12/86) Influenza positives. The most affected age group for Influenza was 20—29 years (41.7%) followed by 15—19 years (16.7%) (Figure 2, 3, 4 & Table 1).

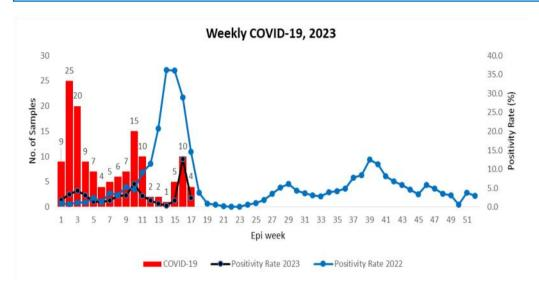


Fig 1: Weekly COVID-19 detected across the country through Active Surveillance

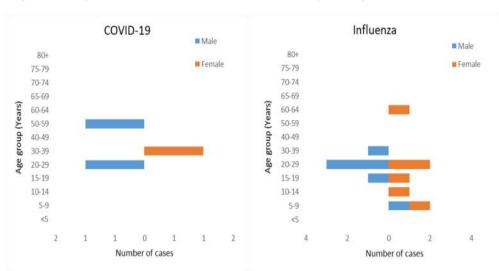


Figure 3: COVID-19 and Influenza by age group and gender

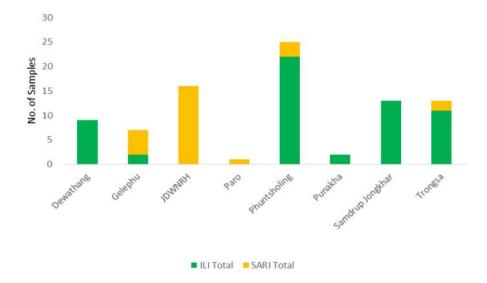


Figure 5: ILI and SARI Specimens status for Testing week 17, 2023

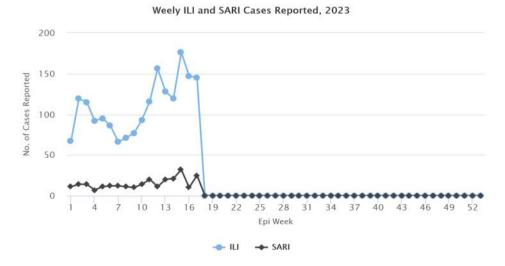


Figure 6: Weekly trend of ILI and SARI cases reported by Sentinel Hospitals

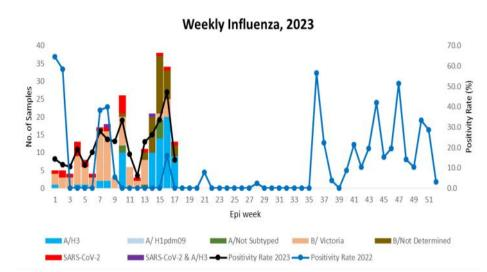


Fig 2: Weekly Influenza subtypes and SARS-CoV-2 through Sentinel Surveillance

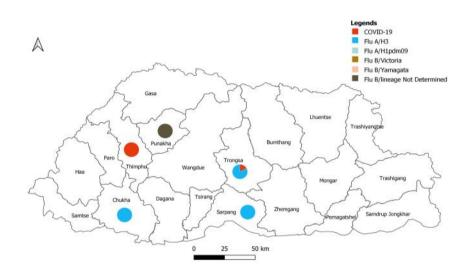


Figure 4: Percentage of SARS-CoV-2 and Influenza subtypes

Table 1: Influenza subtypes and COVID-19 in Testing week 17, 2023

	10				SARI	Grand Total	
Sentinel Sites/ Hospitals	FLU A/H3	FLU B/ Lineage not determined	SARS-	ILI Total	FLU A/H3	SARI Total	
Dewathang				9			9
Gelephu	1			2		5	7
JDWNRH						16	16
Paro					1	1	1
Phuntsholing	2			22		3	25
Punakha		1		2			2
Samdrup Jongkhar				13			13
Trongsa	5	2	1	11		2	13
Grand Total	8	3	1	59	1	27	86

Table 2: ILI and SARI cases reporting status for week 17, 2023

Year Week Site		Department	SARI	IPD	Year Week Site			ILI	OPD
2023	17 Gelephu CRRH	ICU	0	2	2023	17	Paro Hospital	4	3257
2023	17 Gelephu CRRH	Medical Ward	4	16	2023	17	Punakha Hospital	Not Reported	
2023	17 Gelephu CRRH	Pediatric Ward	4	9	2023	17	Samdrup Jongkhar Hospital	86	597
2023	17 JDWNRH	Pediatric Ward	Not Reported		2023	17	Samtse Hospital	15	1576
2023	17 JDWNRH	Medical Extension Ward	Not Reported		2023	17	Trashigang Hospital	Not Reported	
2023	17 JDWNRH	Pediatric ICU	Not Reported		2023	17	Trongsa Hospital	28	509
2023	17 JDWNRH	Cabin	Not Reported		2023	17	Tsirang Hospital	12	911
2023	17 JDWNRH	Medical Ward	Not Reported			Total			6850
2023	17 JDWNRH	ICU	Not Reported						
2023	17 JDWNRH	Emergency	Not Reported						
2023	17 Monggar ERRH	ICU	0	0					
2023	17 Monggar ERRH	Pediatric Ward	Not Reported						
2023	17 Monggar ERRH	Medical Ward	Not Reported						
2023	17 Monggar ERRH	Pediatric ICU	Not Reported						
2023	17 Paro Hospital	General Ward	Not Reported						
2023	17 Phuentsholing Hospital	Medical Ward	7	37					
2023	17 Punakha Hospital	General Ward	1	33					
2023	17 Samdrup Jongkhar Hospital	General Ward	1	13					
2023	17 Samtse Hospital	General Ward	0	15					
2023	17 Trashigang Hospital	General Ward	Not Reported						
2023	17 Trongsa Hospital	General Ward	0	3					
2023	17 Tsirang Hospital	General Ward	1	23					
		Total	18	151					