Weekly Report of COVID-19 Integrated ILI and SARI Surveillance

Royal Centre for Disease Control

Ministry of Health

Wangchutaba, Serbithang, Thimphu, Bhutan. Post Box No. 667, Tele: +975-02-350577/78 Website: www.rcdc.gov.bt, Email: rcdc@health.gov.bt



Weekly COVID-19 Integrated Flu Surveillance Report for week 22 (May 29 — Jun 4, 2023)

- A total of 8 COVID-19 positive (7 from Flu surveillance) cases were detected during the week in the country (Figure 1, 2 & Table 1)
- A total of 111 ILI and SARI specimens were tested by Multiplex PCR and detected 9.0% (10/111) Influenza positives. The mostly affected age group for Influenza was <5 years (40.0%), followed by 5—9 years (30.0%) (Figure 2, 3, 4 & Table 1).
- All ILI Sentinel sites have reported, however, few SARI sites have not reported for the week (Table 2).

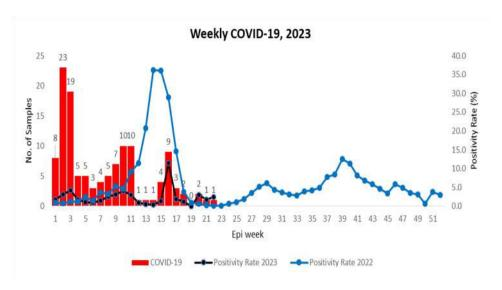


Fig 1: Weekly COVID-19 detected across the country (Source: HFS & RCDC)

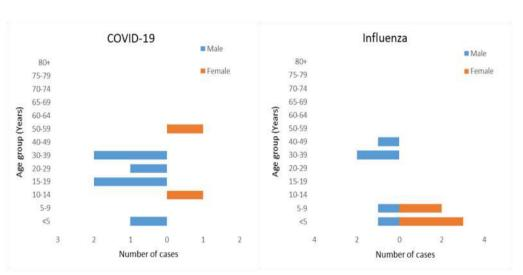


Figure 3: COVID-19 and Influenza by age group and gender

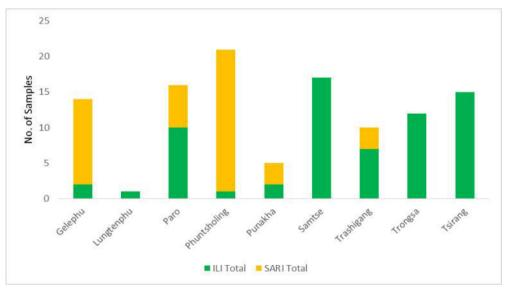


Figure 5: ILI and SARI Specimens status for Testing week 22, 2023

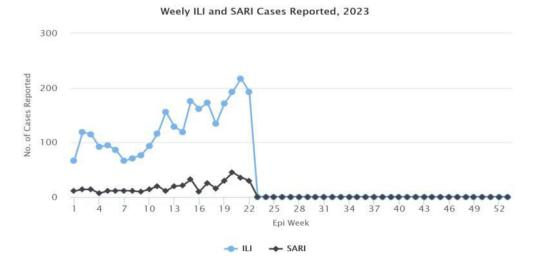


Figure 6: Weekly trend of ILI and SARI cases reported by Sentinel Hospitals

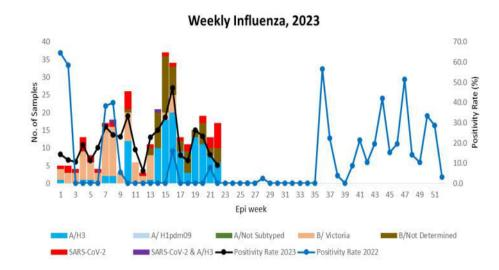


Fig 2: Weekly Influenza subtypes and SARS-CoV-2 through Sentinel Surveillance

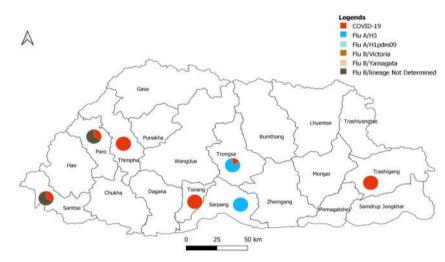


Figure 4: Percentage of SARS-CoV-2 and Influenza subtypes

Table 1: Influenza subtypes and COVID-19 in Testing week 22, 2023

	ш						SARI				
Sentinel Hospitals	FLU A/H3	FLU B/ Lineage not determined	Neg	SARS- CoV-2		FLU A/H3	Neg			Grand Total	
Gelephu			2		2	1	11		12	14	
Lungtenphu			1	1	1					1	
Paro		2	13		10		5	1	6	16	
Phuntsholing			1		1		20		20	21	
Punakha			2		2		3		3	5	
Samtse		2	14	1	17					17	
Trashigang			6	1	7		3		3	10	
Trongsa	5		6	1	12					12	
Tsirang			13	2	15					15	
Grand Total	5	4	57	6	67	1	37	1	44	111	

Table 2: ILI and SARI cases reporting status for week 22, 2023

Year	Week	Site	Department	SARI	IPD	Yea	Week	Site	ILI	OPD
2023	22	Gelephu CRRH	Pediatric Ward	5	13	202	3 22	Paro Hospital	78	3221
2023	22	Gelephu CRRH	ICU	0	2	202	3 22	Punakha Hospital	6	1285
2023	22	Gelephu CRRH	Medical Ward	2	11	202	3 22	Samdrup Jongkhar Hospital	50	614
2023	22	JDWNRH	Pediatric Ward	2	36	202	3 22	Samtse Hospital	18	1343
2023	22	JDWNRH	Medical Extension Ward	Not Reported		202	3 22	Trashigang Hospital	16	806
2023	22	JDWNRH	Pediatric ICU	Not Reported		202	3 22	Trongsa Hospital	18	447
2023	22	JDWNRH	Cabin	Not Reported		202	3 22	Tsirang Hospital	7	983
2023	22	JDWNRH	Medical Ward	Not Reported				Total	193	8699
2023	22	JDWNRH	ICU	0	7	1/2				
2023	22	JDWNRH	Emergency	Not Reported						
2023	22	Monggar ERRH	ICU	0	3					
2023	22	Monggar ERRH	Medical Ward	0	11					
2023	22	Monggar ERRH	Pediatric Ward	0	6					
2023	22	Paro Hospital	General Ward	6	36					
2023	22	Phuentsholing Hospital	Medical Ward	6	25					
2023	22	Punakha Hospital	General Ward	7	30					
2023	22	Samdrup Jongkhar Hospital	General Ward	Not Reported						
2023	22	Samtse Hospital	General Ward	0	15					
2023	22	Trashigang Hospital	General Ward	0	52					
2023	22	Trongsa Hospital	General Ward	0	5					
2023	22	Tsirang Hospital	General Ward	2	33					
		·	Total	30	285					