## Weekly Report of COVID-19 Integrated ILI and SARI Surveillance

## **Royal Centre for Disease Control**

Ministry of Health

Wangchutaba, Serbithang, Thimphu, Bhutan.
Post Box No. 667, Tele: +975-02-350577/78
Website: www.rcdc.gov.bt, Email: rcdc@health.gov.bt



## Weekly COVID-19 Integrated Flu Surveillance Report for week 27 (Jul 3 — 9, 2023)

- Influenza activity decreased by 4.8 % compared to the previous week. A total of 57 ILI and SARI specimens were tested by Multiplex PCR and detected only one (1.8 %) Influenza positive and 4 (7.0 %) SARS-CoV-2 positives (Figure 1). The affected age group for Influenza was 5—14 years, while the affected age group for SARS-CoV-2 was 30—64 years (50 %) (Figure 2).
- All 7 ILI and 11 SARI Sentinel sites have reported for the week (Figure 5, Table 2).

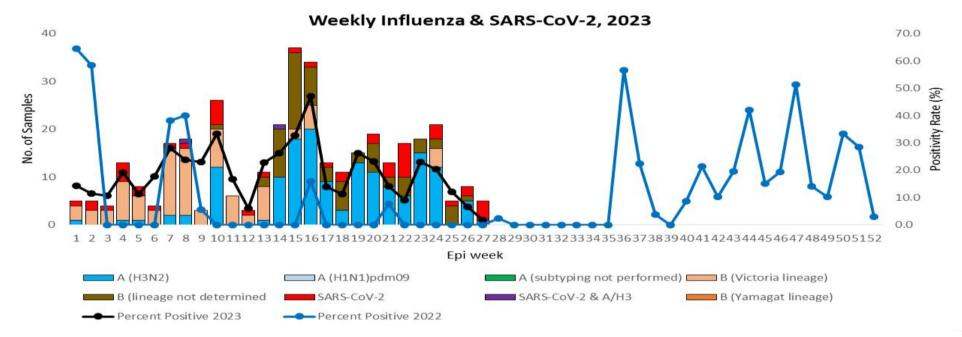


Figure 1: Weekly Influenza subtypes and SARS-CoV-2 through Sentinel Surveillance

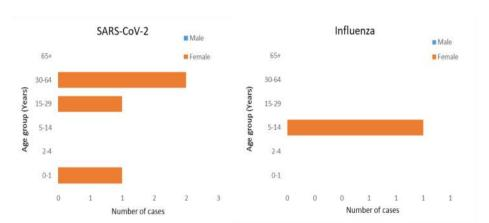


Figure 2: Influenza Positives by age group and gender

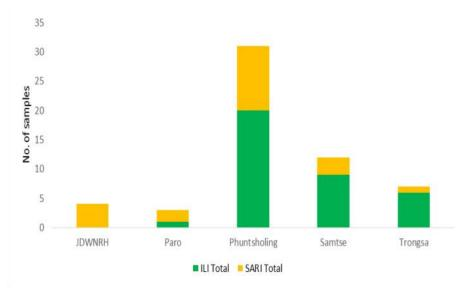


Figure 4: ILI and SARI Specimens status for Testing week 27, 2023

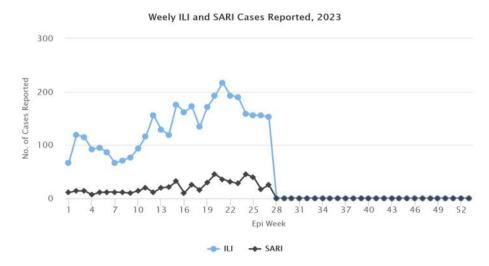


Figure 5: Weekly trend of ILI and SARI cases reported by Sentinel Hospitals

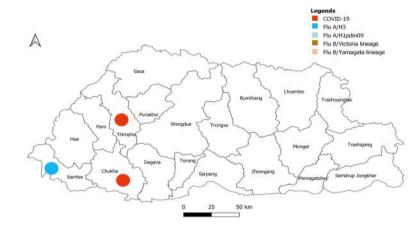


Figure 3: Percentage of SARS-CoV-2 and Influenza subtypes

Table 1: Influenza subtypes and COVID-19 in Testing week 27, 2023

|                           |      | ILI   |     |       |       |     |       |       |
|---------------------------|------|-------|-----|-------|-------|-----|-------|-------|
|                           | FLU  | SARS- |     | ILI   | SARS- |     | SARI  | Grand |
| <b>Sentinel Hospitals</b> | A/H3 | CoV-2 | Neg | Total | CoV-2 | Neg | Total | Total |
| JDWNRH                    |      |       |     |       |       | 4   | 4     | 4     |
| Paro                      |      |       | 1   | 1     |       | 2   | 2     | 3     |
| Phuntsholing              |      | 3     | 17  | 20    | 1     | 10  | 11    | 31    |
| Samtse                    | 1    |       | 8   | 9     |       | 3   | 3     | 12    |
| Trongsa                   |      |       | 6   | 6     |       | 1   | 1     | 7     |
| <b>Grand Total</b>        | 1    | 3     | 32  | 36    | 1     | 20  | 21    | 57    |

Table 2: ILI and SARI cases reporting status for week 27, 2023

| Year We | ek Site                      | Department             | SARI         | IPD | Year | Week Site                    | ILI | OPD  |
|---------|------------------------------|------------------------|--------------|-----|------|------------------------------|-----|------|
| 2023    | 27 Gelephu CRRH              | Pediatric Ward         | 4            | 10  | 2023 | 27 Paro Hospital             | 71  | 3618 |
| 2023    | 27 Gelephu CRRH              | ICU                    | 0            | 2   | 2023 | 27 Punakha Hospital          | 9   | 1324 |
| 2023    | 27 Gelephu CRRH              | Medical Ward           | 4            | 13  | 2023 | 27 Samdrup Jongkhar Hospital | 30  | 653  |
| 2023    | 27 JDWNRH                    | Pediatric Ward         | 0            | 40  | 2023 | 27 Samtse Hospital           | 14  | 1468 |
| 2023    | 27 JDWNRH                    | Medical Extension Ward | Not Reported |     | 2023 | 27 Trashigang Hospital       | 13  | 895  |
| 2023    | 27 JDWNRH                    | Pediatric ICU          | 1            | 2   | 2023 | 27 Trongsa Hospital          | 10  | 407  |
| 2023    | 27 JDWNRH                    | Cabin                  | Not Reported |     | 2023 | 27 Tsirang Hospital          | 6   | 1102 |
| 2023    | 27 JDWNRH                    | Medical Ward           | Not Reported |     |      | Total                        | 153 | 9467 |
| 2023    | 27 JDWNRH                    | ICU                    | 0            | 10  |      |                              |     |      |
| 2023    | 27 JDWNRH                    | Emergency              | Not Reported |     |      |                              |     |      |
| 2023    | 27 Monggar ERRH              | ICU                    | 0            | 4   |      |                              |     |      |
| 2023    | 27 Monggar ERRH              | Medical Ward           | 0            | 3   |      |                              |     |      |
| 2023    | 27 Monggar ERRH              | Pediatric Ward         | 0            | 4   |      |                              |     |      |
| 2023    | 27 Paro Hospital             | General Ward           | 4            | 40  |      |                              |     |      |
| 2023    | 27 Phuentsholing Hospital    | Medical Ward           | 5            | 31  |      |                              |     |      |
| 2023    | 27 Punakha Hospital          | General Ward           | 5            | 24  |      |                              |     |      |
| 2023    | 27 Samdrup Jongkhar Hospital | General Ward           | 2            | 14  |      |                              |     |      |
| 2023    | 27 Samtse Hospital           | General Ward           | 0            | 15  |      |                              |     |      |
| 2023    | 27 Trashigang Hospital       | General Ward           | 0            | 35  |      |                              |     |      |
| 2023    | 27 Trongsa Hospital          | General Ward           | 0            | 8   |      |                              |     |      |
| 2023    | 27 Tsirang Hospital          | General Ward           | 0            | 29  |      |                              |     |      |
|         |                              | Total                  | 25           | 284 |      |                              |     |      |